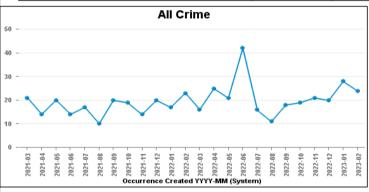
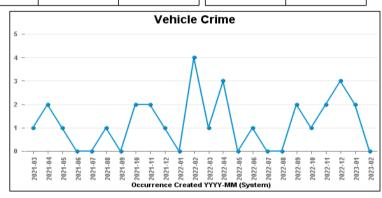
Nort Webi 4.1 Report

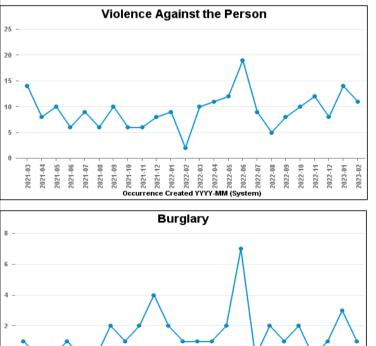
Kettering A6 Towns

BARTON

| Crime Group | Current 12 Months | Previous 12 Months | +/- Crime | % Change | Number of Resolved Crimes | Resolution Rate (12 Months) |
|--------------------------------------|----------------------|-----------------------|-----------|----------|------------------------------|--------------------------------|
| CRIMINAL DAMAGE & ARSON | 19 | 14 | 5 | 35.71% | 1 | 5.26% |
| DRUG OFFENCES | 8 | 6 | 2 | 33.33% | 5 | 62.50% |
| MISCELLANEOUS CRIMES AGAINST SOCIETY | 2 | 6 | -4 | -66.67% | 2 | 100.00% |
| POSSESSION OF WEAPONS OFFENCES | 6 | 5 | 1 | 20.00% | 2 | 33.33% |
| PUBLIC DISORDER | 18 | 19 | -1 | -5.26% | 0 | 0.00% |
| ROBBERY | 1 | 1 | 0 | 0.00% | 0 | 0.00% |
| SEXUAL OFFENCES | 9 | 14 | -5 | -35.71% | 2 | 22.22% |
| THEFT OFFENCES | 69 | 50 | 19 | 38.00% | 6 | 8.70% |
| VIOLENCE AGAINST THE PERSON | 129 | 94 | 35 | 37.23% | 23 | 17.83% |
| Sum: | 261 | 209 | 52 | 24.88% | 41 | 15.71% |







Occrit.elu
S021-10
S021-11
S021-11
S021-12
S021-12
S021-12
S021-12
S022-03
S022-04
S022-05
S022-05

2022-05 -2022-06 -2022-07 -

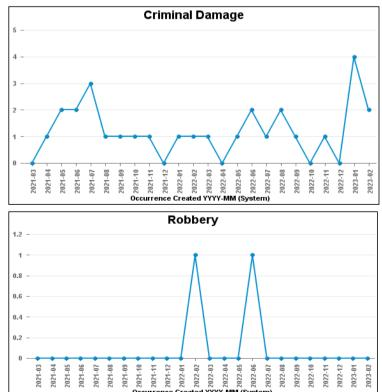
2022-08 2022-09 -2022-10 2022-11

2021-03 -2021-04 • 2021-05 • 2021-06 -

2021-08

2021-09

2021-07



Crime 1 2021-06 2021-07 2021-08 2021-09

2021-10 2021-11 2021-11 2021-12

2022-01 2022-02 Created

2022-03 2022-04 2022-05 2022-05 2022-06 2022-07

2022-08 2022-09 2022-10

2022-11 2022-12 2023-01 2023-02

2022-12 -

2023-01

2023-02

